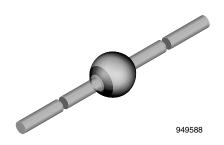


## BYT56A, BYT56B, BYT56D, BYT56G, BYT56J, BYT56K, BYT56M

Vishay Semiconductors

## **Fast Avalanche Sinterglass Diode**



#### **FEATURES**

- · Glass passivated junction
- · Hermetically sealed package
- · Low reverse current
- · Soft recovery characteristics
- Material categorization:
  For definitions of compliance please see <a href="https://www.vishay.com/doc?99912">www.vishay.com/doc?99912</a>





ROHS COMPLIANT HALOGEN FREE

#### **MECHANICAL DATA**

Case: SOD-64

Terminals: plated axial leads, solderable per MIL-STD-750,

method 2026

Polarity: color band denotes cathode end

Mounting position: any Weight: approx. 858 mg

### **APPLICATIONS**

· Very fast rectification and switching diode

ORDERING INFORMATION (Example)						
DEVICE NAME	ORDERING CODE	TAPED UNITS	MINIMUM ORDER QUANTITY			
BYT56M	BYT56M-TR	2500 per 10" tape and reel	12 500			
BYT56M	BYT56M-TAP	2500 per ammopack	12 500			

PARTS TABLE					
PART	TYPE DIFFERENTIATION	PACKAGE			
BYT56A	$V_R = 50 \text{ V}; I_{F(AV)} = 3 \text{ A}$	SOD-64			
BYT56B	V <sub>R</sub> = 100 V; I <sub>F(AV)</sub> = 3 A	SOD-64			
BYT56D	V <sub>R</sub> = 200 V; I <sub>F(AV)</sub> = 3 A	SOD-64			
BYT56G	V <sub>R</sub> = 400 V; I <sub>F(AV)</sub> = 3 A	SOD-64			
BYT56J	$V_R = 600 \text{ V}; I_{F(AV)} = 3 \text{ A}$	SOD-64			
BYT56K	$V_R = 800 \text{ V; } I_{F(AV)} = 3 \text{ A}$	SOD-64			
BYT56M	$V_{B} = 1000 \text{ V}; I_{E(AV)} = 3 \text{ A}$	SOD-64			

ABSOLUTE MAXIMUM RATINGS (T <sub>amb</sub> = 25 °C, unless otherwise specified)						
PARAMETER	TEST CONDITION	PART	SYMBOL	VALUE	UNIT	
		BYT56A	$V_R = V_{RRM}$	50	V	
		BYT56B	$V_R = V_{RRM}$	100	V	
D	See electrical characteristics	BYT56D	$V_R = V_{RRM}$	200	V	
Reverse voltage = repetitive peak reverse voltage		BYT56G	$V_R = V_{RRM}$	400	V	
voltage		BYT56J	$V_R = V_{RRM}$	600	V	
		BYT56K	$V_R = V_{RRM}$	800	V	
		BYT56M	$V_R = V_{RRM}$	1000	V	
Peak forward surge current	$t_p = 10 \text{ ms}$ , half sine wave		I <sub>FSM</sub>	80	Α	
Average forward current	On PC board		I <sub>F(AV)</sub>	1.5	Α	
Average forward current	I = 10 mm		I <sub>F(AV)</sub>	3	Α	
Non repetitive reverse avalanche energy	$I_{(BR)R} = 0.4 A$		E <sub>R</sub>	10	mJ	
Junction and storage temperature range			$T_j = T_{stg}$	- 55 to + 175	°C	

MAXIMUM THERMAL RESISTANCE (T <sub>amb</sub> = 25 °C, unless otherwise specified)					
PARAMETER	TEST CONDITION	SYMBOL	VALUE	UNIT	
Junction ambient	Lead length I = 10 mm, T <sub>L</sub> = constant	$R_{thJA}$	25	K/W	
Junction ambient	On PC board with spacing 25 mm	$R_{thJA}$	70	K/W	

# BYT56A, BYT56B, BYT56D, BYT56G, BYT56J, BYT56K, BYT56M

Vishay Semiconductors

<b>ELECTRICAL CHARACTERISTICS</b> (T <sub>amb</sub> = 25 °C, unless otherwise specified)							
PARAMETER	TEST CONDITION	PART	SYMBOL	MIN.	TYP.	MAX.	UNIT
Forward voltage	I <sub>F</sub> = 3 A		$V_{F}$	-	-	1.4	V
Reverse current	$V_R = V_{RRM}$		I <sub>R</sub>	-	-	5	μA
	V <sub>R</sub> = V <sub>RRM</sub> , T <sub>j</sub> = 150 °C		I <sub>R</sub>	-	-	150	μA
Reverse recovery time	$I_F = 0.5 \text{ A}, I_R = 1 \text{ A}, I_R = 0.25 \text{ A}$		t <sub>rr</sub>	-	-	100	ns

#### **TYPICAL CHARACTERISTICS** (T<sub>amb</sub> = 25 °C, unless otherwise specified)

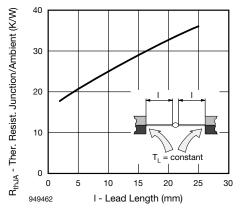


Fig. 1 - Max. Thermal Resistance vs. Lead Length

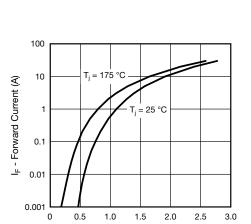


Fig. 2 - Max. Forward Current vs. Forward Voltage

16365

V<sub>F</sub> - Forward Voltage (V)

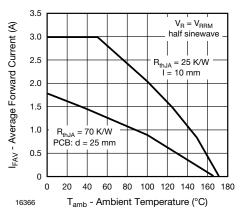


Fig. 3 - Max. Average Forward Current vs. Ambient Temperature

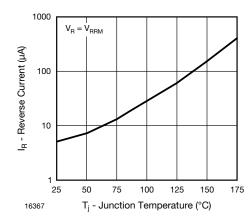


Fig. 4 - Max. Reverse Current vs. Junction Temperature

## BYT56A, BYT56B, BYT56D, BYT56G, BYT56J, BYT56K, BYT56M

### Vishay Semiconductors

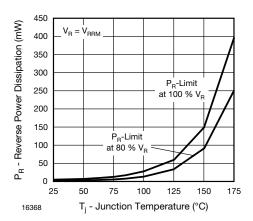


Fig. 5 - Max. Reverse Power Dissipation vs. Junction Temperature

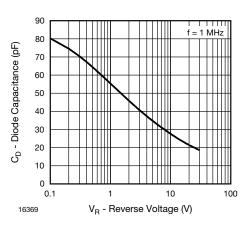
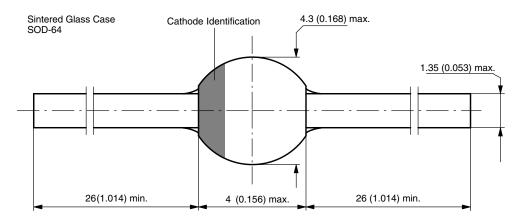


Fig. 6 - Diode Capacitance vs. Reverse Voltage

#### PACKAGE DIMENSIONS in millimeters (inches): SOD-64



Document-No.: 6.563-5006.4-4 Rev. 3 - Date: 09.February.2005

94 9587



### **Legal Disclaimer Notice**

Vishay

### **Disclaimer**

ALL PRODUCT, PRODUCT SPECIFICATIONS AND DATA ARE SUBJECT TO CHANGE WITHOUT NOTICE TO IMPROVE RELIABILITY, FUNCTION OR DESIGN OR OTHERWISE.

Vishay Intertechnology, Inc., its affiliates, agents, and employees, and all persons acting on its or their behalf (collectively, "Vishay"), disclaim any and all liability for any errors, inaccuracies or incompleteness contained in any datasheet or in any other disclosure relating to any product.

Vishay makes no warranty, representation or guarantee regarding the suitability of the products for any particular purpose or the continuing production of any product. To the maximum extent permitted by applicable law, Vishay disclaims (i) any and all liability arising out of the application or use of any product, (ii) any and all liability, including without limitation special, consequential or incidental damages, and (iii) any and all implied warranties, including warranties of fitness for particular purpose, non-infringement and merchantability.

Statements regarding the suitability of products for certain types of applications are based on Vishay's knowledge of typical requirements that are often placed on Vishay products in generic applications. Such statements are not binding statements about the suitability of products for a particular application. It is the customer's responsibility to validate that a particular product with the properties described in the product specification is suitable for use in a particular application. Parameters provided in datasheets and / or specifications may vary in different applications and performance may vary over time. All operating parameters, including typical parameters, must be validated for each customer application by the customer's technical experts. Product specifications do not expand or otherwise modify Vishay's terms and conditions of purchase, including but not limited to the warranty expressed therein.

Except as expressly indicated in writing, Vishay products are not designed for use in medical, life-saving, or life-sustaining applications or for any other application in which the failure of the Vishay product could result in personal injury or death. Customers using or selling Vishay products not expressly indicated for use in such applications do so at their own risk. Please contact authorized Vishay personnel to obtain written terms and conditions regarding products designed for such applications.

No license, express or implied, by estoppel or otherwise, to any intellectual property rights is granted by this document or by any conduct of Vishay. Product names and markings noted herein may be trademarks of their respective owners.